

## HERO VEHICLE OVERVIEW Update: Feb 2023

MINIMUM

Including the new HERO Flex series



## **HERO Hideaway** Part number overview



Strobe LEDs

Indicator LEDs

 $\bigcirc$  or  $\bigcirc$  or  $\bigcirc$ 

Version	Application	Part number	Strobe color	Indicator color	Technical information
HERO Lighthead white	Reverse light Stop/Tail/Turn signal (red lenses)	358118101 (HERO 1.0) 358118501 (HERO Flex)	Red / Blue / Amber / White	White	SAE J595 Class 2 HERO 1.0
HERO Lighthead amber	Turn and Park signal (clear and amber lenses)	358118111 (HERO 1.0) 358118511 (HERO Flex)	Red / Blue / Amber / White	Amber	<ul> <li>20 Flash pattern</li> <li>8 color combinations (R, B, A, W, RB, AW, RW, BW)</li> <li>HERO Flex series</li> </ul>
HERO Lighthead red	Stop/Tail/Turn signal (red and clear lenses)	358118121 (HERO 1.0) 358118521 (HERO Flex)	Red / Blue / Amber / White	Red	<ul><li>Steady burn pattern</li><li>Color and pattern choice with external siren controller</li></ul>

**L** Every HERO Lighthead has all 4 strobe colors integrated.

#### Accessories

Version/	Application	Part number	Design
Chevy headlight harness C1	Tahoe Front Turn 15' – 20' Silverado Front Park 17' – 20'	358118371	ja la
Chevy headlight harness C2	Silverado Front Turn 19' – 20'	358118441	110-1
Chevy headlight harness C3	Tahoe Front Turn 21' – 22'	358118471	All and a
Chevy headlight harness C4	Silverado Front Turn 21' – 22'	358118481	V pression

#### **HERO Hideaway** Part number overview



Version	Part number	Design	Version	Part number	Design
HERO Adapter A1	358118301		HERO Adapter A8	358118401	
HERO Adapter A2	358118311	A2-	HERO Adapter A9	358118411	
HERO Adapter A3	358118321		HERO Adapter A10	358118421	
HERO Adapter A4	358118331		HERO Adapter A11	358118431	
HERO Adapter A5	358118341		HERO Adapter A12	358118451	A12
HERO Adapter A6	358118351	- A6 -	HERO Adapter A13	358118461	
HERO Adapter A7	358118391				

#### HERO Hideaway Vehicle overview

	Model	Year	Page
FORD	Explorer	2016 – 2019	6
	Explorer	2020 – 2023	7
	Police Interceptor Utility	2020 – 2023	8
	Expedition	2018 - 2021	9
	Expedition	2022	10
	F-150	2016 - 2018	11
	F-150	2019 - 2020	12
	F-150	2021	13
	F-150 XL	2022 – 2023	14
	F-150 XLT	2022 – 2023	15



	Model	Year	Page
	F-250 / F-350	2017 - 2021	16
	Ranger XL	2020	17
	Ranger XL – XLT	2022 – 2023	18
FORD	Maverick	2022 - 2023	19
	Transit 150 / 350 HD	2015 - 2022	20
	Crown Victoria	1997 - 2011	21
СНЕVY	Escape	2019 - 2022	22
	Tahoe	2015 - 2020	23
	Tahoe	2021 - 2022	24
	Silverado 1500 / 2500HD / 3500HD	2017 – 2019	25

#### HERO Hideaway Vehicle overview



	Model	Year	Page		Model	Year	Page		
¥	Silverado 1500	2019 – 2020	26		Titan	2017 - 2019	33		
	Silverado 1500	2020 – 2022	27	GMC	Yukon	2007 - 2014	34		
CHEVY	Silverado 2500HD / 3500HD	2022 – 2023	28	ЛА	Highlander	2022	35		
	Colorado	2020	29	DODGE TOYOTA		Tacoma	2016 – 2021	36	
NISSAN	Traverse	2019	30			Durango	2021 – 2023	37	200 217 - 50
	Equinox	2019	31					10	
	Pathfinder	2020	32						

## **HERO Vehicle Overview** Ford Explorer (2015 – 2019)





## **HERO Vehicle Overview** Ford Explorer (2020 – 2023)






### **HERO Vehicle Overview** Ford Police Interceptor Utility (2020 - 2023)





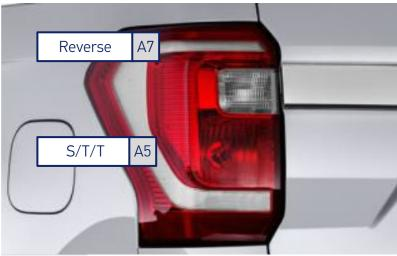


### **HERO Vehicle Overview** Ford Expedition (2018 - 2021)










### **HERO Vehicle Overview** Ford Expedition XL / XLT / XLT MAX (2022)



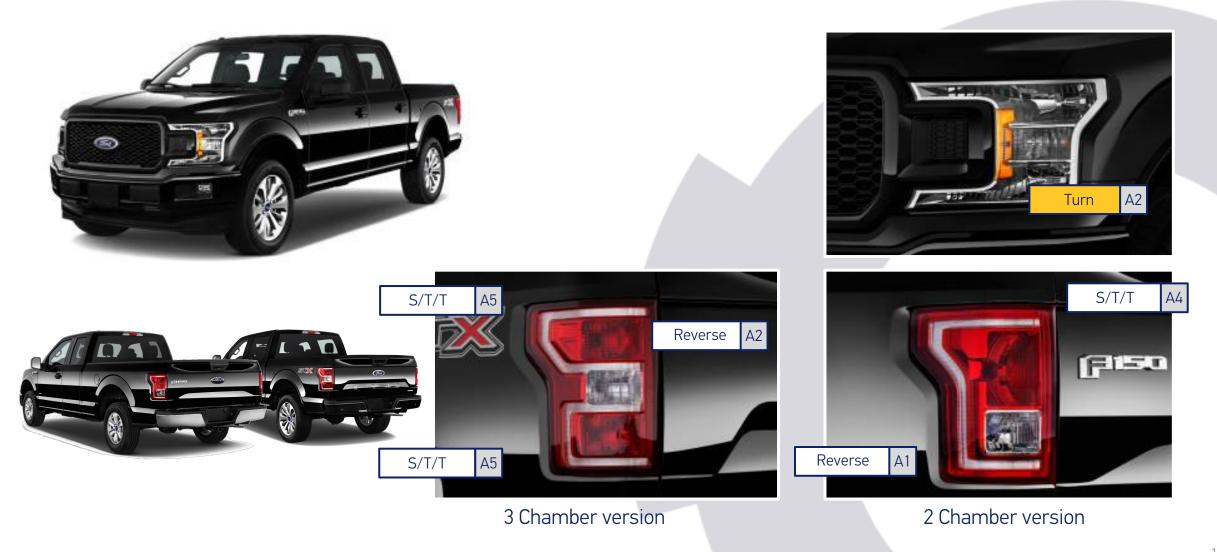






#### HERO Vehicle Overview Ford F-150 (2016 - 2018)





## **HERO Vehicle Overview** Ford F-150 (2019 - 2020)

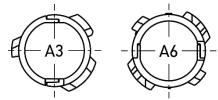




#### **IMPORTANT:**



These Ford F-150 trucks use different OE bulb sockets at the front turn chamber. Before you place an order inspect your vehicle for the correct adapter.  $\rightarrow$  A3 or A6 adapter





#### HERO Vehicle Overview Ford F-150 SSV / XL /ST-X 4x4 (2021)







#### **IMPORTANT:**

The HERO install options shown above are only for the SSV, XL, ST-X 4x4 and the XLT Base model.

**XLT Chrome/Sport:** Front: Halogen Turn signal, Rear: LED Reverse light, Halogen S/T/T behind red lenses

Lariat, King Ranch, Platinum, Limited and Raptor: Front Turn: LED, Rear: all functions are LED

## HERO Vehicle Overview Ford F-150 XL (2022 - 2023)







#### **IMPORTANT:**

<u>Information</u>: In case you can't insert the HERO integration connector into the OE bulb sockets, cut off the tabs on the side. The connector will still grab the socket and will sit tight.



14

## HERO Vehicle Overview Ford F-150 XLT (2022 – 2023)





#### **IMPORTANT:**





## **HERO Vehicle Overview** Ford F-250 / F-350 (2019 - 2021)

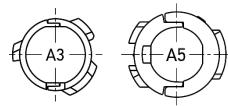





#### **IMPORTANT:**



Some of the older models of the Ford F-250 trucks use different OE bulb sockets at the front turn chamber. Before you place an order inspect your vehicle for the correct adapter. Some use the A5 adapter





## **HERO Vehicle Overview** Ford F-250 / 350 / 450 ( 2022 )





#### **IMPORTANT:**







## **HERO Vehicle Overview** Ford Ranger XL (2020)





## HERO Vehicle Overview Ford Ranger XL – XLT (2022 - 2023)







### **HERO Vehicle Overview** Ford Maverick (2022 - 2023)






## HERO Vehicle Overview Ford Transit 150 / 350 HD (2015 - 2023)








## **HERO Vehicle Overview** Ford Crown Vic (1997 - 2011)







## **HERO Vehicle Overview** Ford Escape (2019 - 2022)









#### **INFORMATION:**

To insert HERO in the front turn chamber of the 2020 Ford Escape headlight, you need to use adapter A6. You might have to slightly trim one tab on the headlight hole, to insert HERO properly.

<u>Please note:</u> This will not affect the headlight when returning it to the OE incandescent bulb.

The space behind the headlight is limited which makes the angle to insert the HERO very tight. Insert the HERO very cautious, to avoid ripping off the side LEDs on the Lighthead.

## **HERO Vehicle Overview** Chevy Tahoe (2015 - 2020)





#### HELLA's recommendation:

Use the Chevy adapter harness (PN: 358118371) for a smooth and clean HERO install in the Front Turn Signal. This harness works as a connecting link between the 8-pin OE plug on the headlight and the vehicle OE harness. It has a bulb socket attached, that gets the current for the turn signal (+/-) directly from the car.

 $\rightarrow$  HERO gets the OE signal without cutting wires or damage of OE components.

More information about this adapter harness on our website: <u>www.hellahero.com</u>



## HERO Vehicle Overview



#### Chevy Tahoe/Suburban (2021 - 2023)



#### HELLA's recommendation:

The PPV Police Edition comes with Incandescent bulbs for the front turn signal. This requires our Chevy headlight adapter harness (PN: 358118471) for a smooth and clean HERO install. This harness works as a connecting link between the 8-pin OE plug on the headlight and the vehicle OE harness. It has a bulb socket attached, that gets the current for the turn signal (+/-) directly from the car.

→ HERO gets the OE signal without cutting wires or damage of OE components.
 More information about this adapter harness on our website: <u>www.hellahero.com</u>







#### **HERO Vehicle Overview** Chevy Silverado 1500/2500/3500 (2017 - 2019)





#### HELLA's recommendation:

Use the Chevy adapter harness (PN: 358118371) for a smooth and clean HERO install in the Front Turn Signal. This harness works as a connecting link between the 8-pin OE plug on the headlight and the vehicle OE harness. It has a bulb socket attached, that gets the current for the turn signal (+/-) directly from the car.

 $\rightarrow$  HERO gets the OE signal without cutting wires or damage of OE components.

More information about this adapter harness on our website: <u>www.hellahero.com</u>







## HERO Vehicle Overview







#### **IMPORTANT:**

The new Chevy Silverado has 2 amber positions in the front.

- Top chamber: Park
- Bottom chamber: Park & Turn



You can use HERO in only one of the two chambers, because it is required to use one of the Chevy adapter harnesses (for Park: 358118371 / for Turn: 358118441) for the install.

More information about those on our website: www.hellahero.com





#### **HERO Vehicle Overview** Chevy Silverado 1500 (2020 - 2023)





# Turn A9

#### HELLA's recommendation:

Use the Chevy adapter harness (PN: 358118441 & 358118481 for 21'-22') for a smooth and clean HERO install in the Front Turn Signal. This harness works as a connecting link between the 8-pin OE plug on the headlight and the vehicle OE harness. It has a bulb socket attached, that gets the current for the turn signal (+/-) directly from the car.

 $\rightarrow$  HERO gets the OE signal without cutting wires or damage of OE components.

HEROs in the rear S/T/T light will lead to fast flashing bulbs. (under investigation)

More information about this adapter harness on our website: www.hellahero.com





#### HERO Vehicle Overview Chevy Silverado 2500HD / 3500HD (2022 - 2023)







#### HELLA's recommendation:

Use the Chevy adapter harness (PN: 358118481 for 22') for a smooth and clean HERO install in the Front Turn Signal. This harness works as a connecting link between the 8-pin OE plug on the headlight and the vehicle OE harness. It has a bulb socket attached, that gets the current for the turn signal (+/-) directly from the car.

 $\rightarrow$  HERO gets the OE signal without cutting wires or damage of OE components.

HEROs in the rear S/T/T light will lead to fast flashing bulbs. (under investigation)

More information about this adapter harness on our website: www.hellahero.com





#### **HERO Vehicle Overview** Chevy Colorado (2015 - 2020)





#### **INFORMATION:**

To insert HERO in the front turn chamber, the water container has to be removed, to access the headlight bulb insert hole.

The space behind the headlight is limited which makes the angle to insert the HERO very tight. Insert the HERO very cautious, to avoid ripping off the side LEDs on the Lighthead.





## **HERO Vehicle Overview** Chevy Traverse (2019 - 2021)







## **HERO Vehicle Overview** Chevy Equinox (2019)





## **HERO Vehicle Overview** Nissan Pathfinder (2020)







## **HERO Vehicle Overview** Nissan Titan (2017 – 2019)











## HERO Vehicle Overview GMC Yukon (2007 - 2014)







## **HERO Vehicle Overview** Toyota Highlander (2022)









#### **HERO Vehicle Overview** Toyota Tacoma (2016 – 2021)









## HERO Vehicle Overview Dodge Durango (2021 - 2023)






#### **INFORMATION:**

Our research shows that Dodge range operate in a different and unique way, in comparison with other vehicles - Different operation in terms of wattage/ohms in order to operate properly.

But unlike previous years, the Dodge Durango 21'-23' seems to operate properly with the current HERO Resistor Box.


Application still under investigation





#### **HERO Vehicle Overview** Hero Literature





#### **IMPORTANT:**

The HERO family is constantly growing, so please visit <u>www.hellahero.com</u> for news and the latest product updates.

