



BRIEF INFORMATION

M133 LED

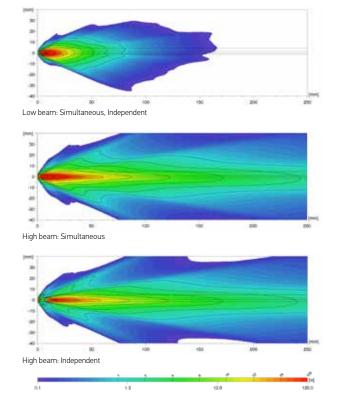
- → LED headlamp for easy conversion from halogen to LED
- → Low beam, high beam and position light in a single headlamp
- → Available as installation and surface-mounting version

PRODUCT FEATURES

HELLA's M133 LED headlamp enables an easy conversion from halogen to LED technology. As a combination headlamp with low beam and high beam, it features the advantage of low beam and high beam being combined in one housing. Furthermore, the headlamp is available with or without position light and as installation or surface-mounting version.

The robust aluminum housing provides ideal and reliable protection for the headlamps against shocks and vibrations and thus withstands the rough conditions such as those in the agricultural and construction machinery industry.

LIGHT DISTRIBUTION

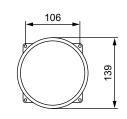


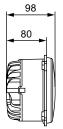
TECHNICAL DETAILS

Technical data					
Operating voltage / Rated voltage	12 V				
Light source type	LED				
Power consumption	High beam: 13 W Low beam: 13 W Simultaneous switching: 26 W Position light: 1.5 W				
Colour temperature	6000 K				
Protection class	IP 6K9K, IP 6K7				
Type approval	ECE, FMVSS108				
Housing	Heat sink: aluminum die-cast Carrier housing: glass-fibre reinforced plastic				
Protection	Overheating and reverse polarity protection				
Mounting	Installation or surface-mounting				
Connection	DEUTSCH connector				
Material	Lens: glass Reflector: PC				
Pin assignment	PIN1 = P0 PIN2 = A PIN3 = Ground PIN4 = F (For version without position light, PIN1 is empty)				
Dimensions	Ø 140 mm				
Manufactured in	Austria				
Weight	Installation: ~ 860 g Surface-mounting: ~ 1,055 g				

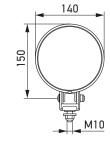
Dimensional sketch

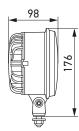
Installation version





Surface-mounting version





RANGE OVERVIEW

1S3 996 362	-001	-011	-101	-111	-201	-211	-301	-311
With position light	Х	Х			Х	Х		
Without position light			×	Х			Х	×
Independent*		×		×		x		×
Simultaneous*	×		X		x		×	
Surface-mounting					x	x	×	×
Installation	×	x	×	x				
ECE-R113.02 Class D	×	×	X	x	x	x	×	×
FMVSS108 2012 § 10.17	×		×		х		X	
ECE-R10-05	x	×	×	x	x	X	X	×
ECE-R7.02	x	×			x	×		
SAE J222	x	Х			x	x		

^{*} Simultaneous: High beam can only be switched on in combination with low beam. Low beam can also be switched on alone. Position light can be switched on at

^{*} Independent: Low beam and high beam can only be switched on separately. Position light can be switched on at any time.